

VIỆT NAM

NDPBA PROVINCE PROFILE



©2019 Pacific Disaster Center

PROVINCE PROFILE

VIỆT NAM LONG AN

CAPITAL: TÂN AN

Area: 4,683 km²

Neighboring Ho Chi Minh City to the south and west, Long An is a province in the Mekong Delta, sharing a border with Cambodia to the west and facing East Sea to the east. The relatively flat terrain with the complex river and canal system of Long An provides good conditions for agriculture and aquaculture. The province is one of the main rice and fruit producers in Viet Nam. Long An has rapidly industrialized with around 35 industrial parks in operation. Being a low-lying coastal region, the province is susceptible to floods and rises in sea level.

RISK AND VULNERABILITY COMPONENT SCORE



MULTI-HAZARD RISK - moderate Score: 0.481 • Rank: 29/63



RESILIENCE (R) - very high Score: 0.608 • Rank: 8/63



MULTI-HAZARD EXPOSURE - very high Score: 0.658 • Rank: 10/63

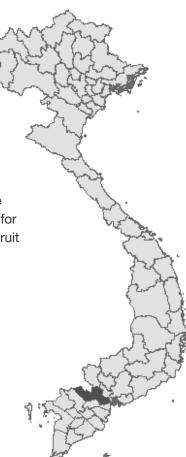


VULNERABILITY (V) - low Score: 0.389 • Rank: 47/63



COPING CAPACITY (CC) - very high Score: 0.604 • Rank: 7/63

*For more information on data and components please visit: https://bit.ly/2LqVoUO





Population (2017) 1,572,531



Population in Poverty 5.0%



Illiterate population 2.0%



Access to improved water 96.5%

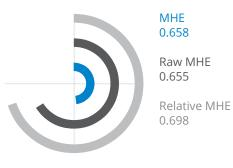


Average life expectancy 75.40 years

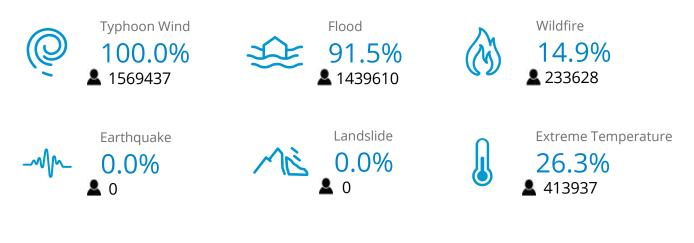
2



RANK: 10 / 63 PROVINCES SCORE: 0.658



ESTIMATED POPULATION EXPOSED TO EACH HAZARD:





PROVINCE PROFILE



VULNERABILITY (V)

RANK: 47 / 63 PROVINCES SCORE: 0.389

Vulnerability in Long An is primarily driven by Gender Inequality and Environmental Stress. The bar chart indicates the socioeconomic themes contributing to the province's overall Vulnerability score.

	Environmental Stress Rank: 18/63									
G										
	-10.5% Forest Change	28.84 Livestock Density (per sq km)								
	Vulnerable Health Status									
				Rank: 58/63						
	75.4 Life Expectancy (years)	9.5 Infant Mortality Rate (per 1,000 live births)			73.9 Tuberculosis Incidence (per 100,000 persons)	0.68 Malaria Prevalance (per 100,000 persons)	146.9 HIV Prevalance (per 100,000 persons)			
	Clean Water Vulnerability									
0	Rank: 42/63									
	96.5% Households with Safe Water Access	ds Households with								
	Information Access Vulnerability									
	Rank: 45/63									
	2.0% Adult Illiteracy Rate	91.0% School Attendance Rate	89.0% Househo without I	olds	3.0% Housholds without TV					
	Economic Constraints									
(2 <u>\$</u>				Rank: 55/63						
	41.5 Economic Dependency Ratio	5.0% Poverty								
	Gender Inequality									
ça				Rank: 11/63						
	0.15 Income Inequality*	0.43 F M School Enrollment Rate*		*Values closer to 1 represent greater gender parity.						
	Population Pressures									
	•	Rank: 51/63								
	0.7% Average Annual Population Change	1.3% Average Annual Urban Population Change	3.0% Net Migr Rate							

COPING CAPACITY (CC)

RANK: 7 / 63 PROVINCES SCORE: 0.604

Long An exhibits weaker Coping Capacity in the areas of Health Care Capacity and Environmental Capacity. The bar chart indicates the socioeconomic themes contributing to the province's overall Coping Capacity score.

	Economic Capacity									
Şş			Ranl	Rank: 12/63						
	7.6 Time Cost*	4,407 Income per Capita (in 1,000 VND)	32.23 Purchasing Power	6.49 Business Support Services*	8.71 Entry Costs*					
	Governanc	e								
			Ranl	Rank: 3/63						
	7.2 Law and Order*	6.83 Informal Charges*	6.52 Transparency*							
	Environmental Capacity									
	♦ Rank: 51/63									
	1.1% Protected Area									
	Infrastructure Capacity									
A	Rank: 24/63									
Health Care Capacity Rank: 45/63										
	97.4% Immunization Coverage	25.53 Healthbeds per 10,000 People	5.66 Physicians per 10,000 People	11.95 Nurses per 10,000 People	19.29 Distance to Hospital (km)					
Transportation Capacity Rank: 6/63										
6,714 27.12 Road Density (km per sq. km) Distance to Airport or Seaport (km)										
	• Rank: 40/	63								

*Values represent a sub-index score where 1 is considered low (poor) and 10 is considered high (good).

Households with Phone Access (Landline/Mobile)



RESILIENCE (R)

RANK: 8 / 63 PROVINCES SCORE: 0.608

Long An's score and ranking are due to low Vulnerability combined with very high Coping Capacity scores.

Below are the four thematic areas with the weakest relative scores:











Capacity

Environmental

Gender Inequality Environmental Stress

Health Care Capacity

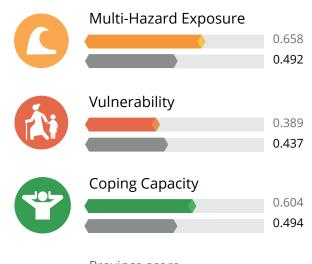



MULTI-HAZARD RISK

29 / 63 Rank within provinces Score: 0.481

Long An's score and ranking are due to very high Multi-hazard exposure combined with low Vulnerability and very high Coping Capacity scores.

Multi-hazard risk component scores compared to overall average country scores:





Province score Country score

