

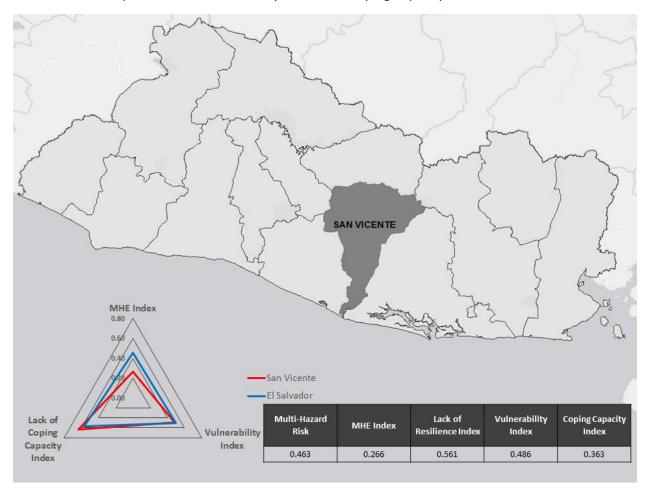
EL SALVADOR

NATIONAL DISASTER PREPAREDNESS BASELINE ASSESSMENT
DEPARTMENT PROFILE – SAN VINCENTE



San Vincente: Risk

San Vincente ranks **11**th out of **14** on the Multi-Hazard Risk index with a score of **0.463**. San Vincente has low Multi-Hazard Exposure, moderate Vulnerability and low Coping Capacity. The department ranks **11**th in Multi-Hazard Exposure, 8th in Vulnerability and **10**th in Coping Capacity.



San Vincente: Lack of Resilience

San Vincente ranks **6**th of **14** on **Lack of Resilience Index** with a score of **0.561**. San Vincente's score and ranking are due to moderate Vulnerability and low Coping Capacity. The department ranks **8**th in Vulnerability and **10**th in Coping Capacity.

The three thematic areas with the weakest relative scores for the department of San Vincente are: **Governance**, **Environmental Capacity**, and **Economic Capacity**.

Table 1. Lack of Resilience Index and Component scores for San Vincente

Index	San Vincente	
	Score	Rank
Lack of Resilience	0.561	6
Components		
Vulnerability	0.486	8
Coping Capacity	0.363	10

San Vincente: Coping Capacity

San Vincente's Coping Capacity is **10**th out of **14** with a score of **0.363**. The thematic areas with the weakest relative scores are **Environmental Capacity** and **Governance**. These two thematic areas appear to constrain Coping Capacity within this department.

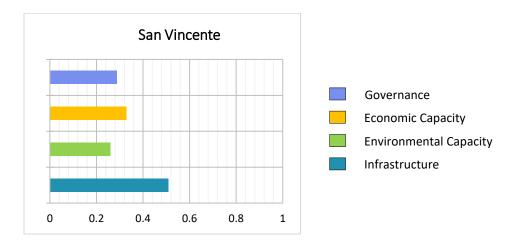


Figure 1: Coping Capacity sub-components for San Vincente

Table 2 Coping Capacity Index, sub-component and sub-index scores for San Vincente

Index	San Vincente	
	Score	Rank
Coping Capacity	0.363	10
Sub-components		
Governance	0.288	12
Economic Capacity	0.328	11
Environmental Capacity	0.260	9
Infrastructure	0.508	6
Infrastructure Sub-indices		
Health Care	0.719	3
Transportation	0.472	9
Communications	0.332	10

San Vincente: Vulnerability

San Vincente ranks **8**th out of **14** on the Vulnerability Index with a score of **0.486**. Vulnerability in San Vincente is influenced by **Vulnerable Health Status**, **Population Pressures**, and **Environmental Stress** subcomponent scores.

Table 3. Vulnerability Index and sub-component index scores for San Vincente

Index	San Vincente	
	Score	Rank
Vulnerability	0.486	8
Sub-Components		
Economic Constraints	0.507	9
Info Access Vulnerability	0.457	12
Vulnerable Health Status	0.605	4
Clean Water Vulnerability	0.366	10
Population Pressures	0.531	6
Environmental Stress	0.523	6
Gender Inequality	0.411	10

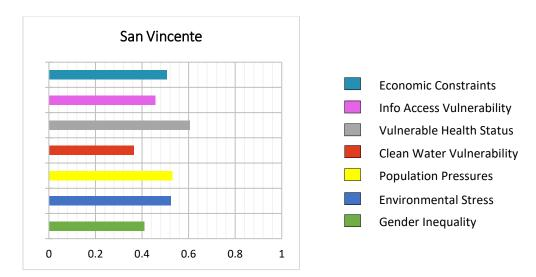


Figure 2: Vulnerability sub-components for San Vincente

San Vincente: Multi-Hazard Exposure

San Vincente ranks **11**th out of **14** on the Multi-Hazard Exposure index with a score of **0.266**. Despite this low rank, large proportion of the population is exposed to **seismic activity** and **landslides**. Smaller proportions of the population are also exposed to flood and tsunami.

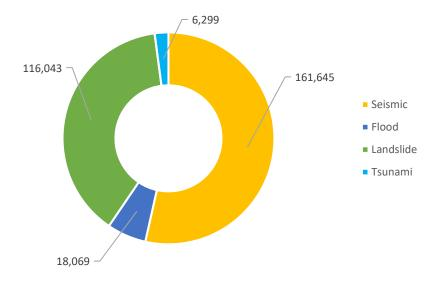


Figure 3: Raw population exposure by hazard type for San Vincente

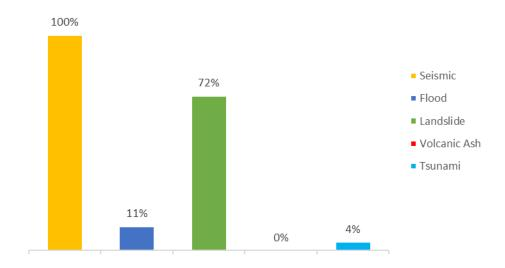


Figure 4: Percent population exposure to hazard type for San Vincente

Table 4. Multi-Hazard Exposure Index, Raw and Relative Exposure Index scores for San Vincente

Index	San Vincente	
	Score	Rank
Multi-Hazard Exposure	0.266	11
Sub-Components		
Raw Exposure	0.053	12
Relative Exposure	0.478	10